

Tricks of the Trade

Presented by:

Kyle Potvin, P.E.



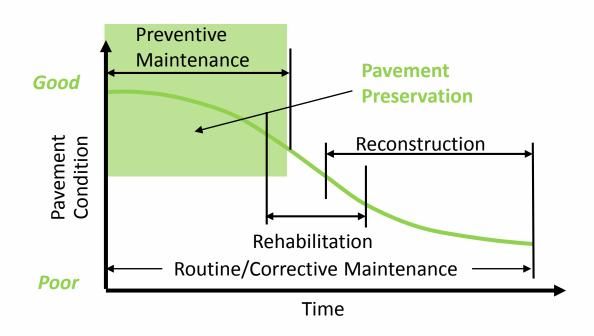
Presentation Overview

- Overview of Maintenance Types.
- Maintenance on Asphalt Concrete (AC).
- Maintenance on Portland Cement Concrete (PCC).
- Utilizing Results from Louisiana's APMS
- Questions



Overview of Maintenance Types

- Preventive maintenance refers to work activity on pavements when they are still in relatively good condition and serviceable.
- Routine/Corrective maintenance addresses immediate needs.



Common Maintenance Work Types

Maintenance Work Types							
AC Surfaced Pavements PCC Surfaced Pavements							
Crack Sealing - AC	Crack Sealing - PCC						
Full-Depth AC Crack Repair	Joint Resealing						
Partial-Depth AC Patch	Partial-Depth PCC Patch						
Full-Depth AC Patch	Full-Depth PCC Patch						
Surface Treatments	Slab Replacement						



AC Pavement Distresses and Work Types

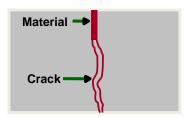
Distress Type	Severity Level	Work Type	Distress Type	Severity Level	Work Type	
	Low	Monitor		Low	Monitor	
Alligator Cracking	Medium	Full-Depth AC Patch	Patching	Medium	Monitor	
	High	Full-Depth AC Patch		High	Full-Depth AC Patch	
Bleeding	N/A	Monitor	Polished Aggregate	N/A	Monitor	
	Low	Monitor		Low	Surface Treatment	
Block Cracking	Medium	Crack Sealing - AC	Raveling	Medium	Surface Treatment	
	High	Full-Depth AC Crack Repair		High	Surface Treatment	
	Low	Monitor		Low	Monitor	
Corrugation	Medium	Partial-Depth AC Patch	Rutting	Medium	Full-Depth AC Patch	
	High	Partial-Depth AC Patch		High	Full-Depth AC Patch	
	Low	Monitor		Low	Monitor	
Depression	Medium	Monitor	Shoving	Medium	Partial-Depth AC Patch	
	High	Partial-Depth AC Patch		High	Partial-Depth AC Patch	
Jet Blast	N/A	Monitor			Full-Depth AC Patch	
	Low	Monitor		Low	Monitor	
Joint Reflection Cracking	Medium	Crack Sealing - AC	Swelling	Medium	Full-Depth AC Patch	
	High	Full-Depth AC Crack Repair		High	Full-Depth AC Patch	
	Low	Monitor		Low	Surface Treatment	
L&T Cracking	Medium	Crack Sealing - AC	Weathering	Medium	Surface Treatment	
	High	Full-Depth AC Crack Repair		High	Surface Treatment	
Oil Spillage	N/A	Partial-Depth AC Patch				

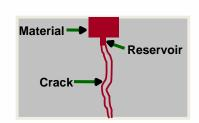


Crack Sealing - AC

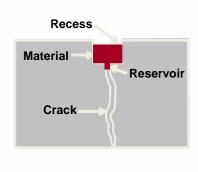
Many Configurations Are Utilized.



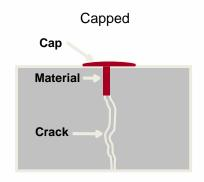




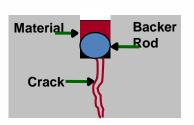
Standard Reservoir and Flush

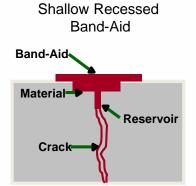


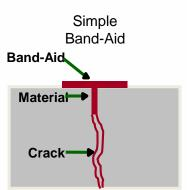
Standard Reservoir and Recess

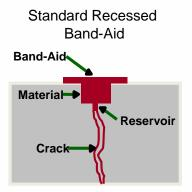


Deep Reservoir and Recess











Crack Sealing - AC








Illustration of Crack Routing, Cleaning, and Sealing

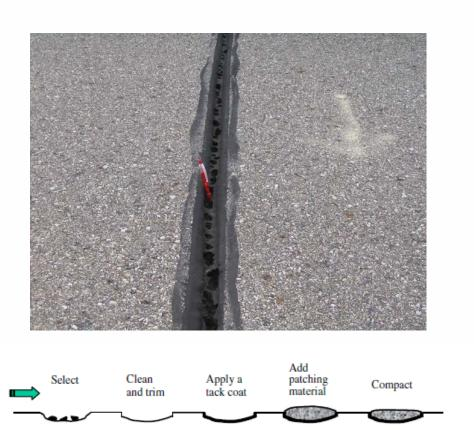


Crack Sealing – Choosing A Good Candidate





Full Depth AC Crack Repair









Surface Treatments – Weathering



Loss of Fine Aggregate or AC

Common Emulsion Seal Application





Surface Treatments – Weathering

- Other types of surface treatments commonly used:
 - Fog Seals
 - Rejuvenators
 - Emulsion Seals
 - GSB-88 (Gilsonite)



Surface Treatments – Raveling



Loss of Coarse Aggregate

Common Slurry Seal Application





Surface Treatments – Raveling

- Other types of surface treatments commonly used:
 - Microsurfacing
 - Thin Milling and Overlay
 - Other Thicker Treatments with Coarse Aggregate



Keys to Success – AC Maintenance

- Select Appropriate Candidates.
 - Overall Pavement Condition
 - Work Types
- Repair Underlying Distress Properly (STs).
- Remove Loose Material.
- Clean the Repair Area.
- Make sure the Repair Area is Dry for a Good Bond.
- Use a Bonding Agent if Necessary.
- Make Sure Area is Ready Before Opening to Traffic.



PCC Pavement Distresses and Work Types

Distress Type	Severity Level	Maintenance Action	Distress Type	Severity Level	Maintenance Action	
	Low	Monitor		Low	Monitor	
Alkali - Silica Reactivity (ASR)	Medium	Full-Depth PCC Patch	LTD Cracking	Medium	Crack Sealing - PCC	
	High	Slab Replacement		High	Slab Replacement	
	Low	Full-Depth PCC Patch		Low	Monitor	
Blow-Up	Medium	Full-Depth PCC Patch	Patching	Medium	Monitor	
	High	Slab Replacement		High	Partial-Depth PCC Patch	
	Low	Monitor	Popouts	N/A	Monitor	
Corner Break	Medium	Full-Depth PCC Patch	Pumping	N/A	Monitor	
	High	Full-Depth PCC Patch		Low	Monitor	
	Low	Monitor	Scaling	Medium	Partial-Depth PCC Patch	
Durability Cracking	Medium	Full-Depth PCC Patch		High	Slab Replacement	
	High	Slab Replacement		Low	Monitor	
	Low	Monitor	Shattered Slab	Medium	Slab Replacement	
Faulting	Medium	Slab Replacement		High	Slab Replacement	
	High	Slab Replacement	Shrinkage	N/A	Monitor	
	Low	Monitor		Low	Monitor	
Joint Seal Damage	Medium	Joint Resealing – PCC	Spalling	Medium	Partial-Depth PCC Patch	
	High	Joint Resealing – PCC		High	Partial-Depth PCC Patch	



Crack Sealing - PCC

Common Repair for LTD Cracking

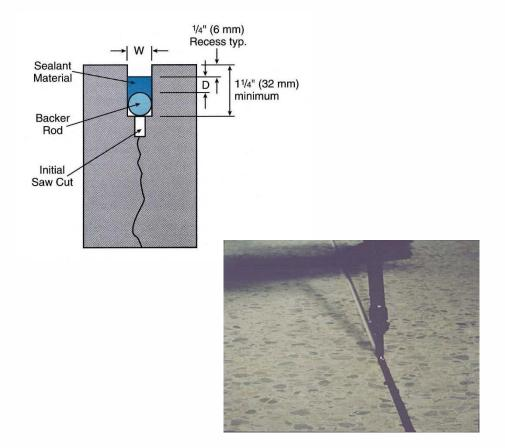






Joint Resealing

Common Repair for Poor Performing Joint Sealant.







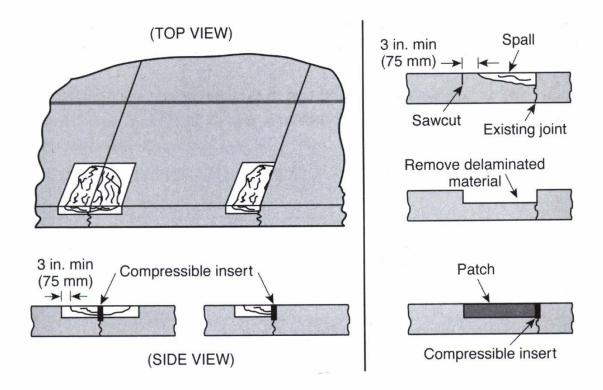
Keys to Success – PCC Crack and Joint Sealing

- Select Appropriate Candidates.
 - Overall Pavement Condition
- Remove Old and/or Loose Material.
- Clean the Repair Area.
- Make sure the Repair Area is Dry for a Good Bond.
- Make Sure Area is Ready Before Opening to Traffic.



Partial - Depth PCC Patch

- Common Repair for Spalling (Joint and Corner) and FOD Producers.
- Address Distress in the Upper 1/3rd of the Slab.





Partial - Depth PCC Patch





Full - Depth PCC Patch & Slab Replacement

- Common Repair for Shattered Slabs, Blow-Ups, Extensive FOD Producers, Higher Severity LTD Cracking and Corner Breaks.
- Address Distresses Extending More Than 1/3rd the Slab Depth.





Full - Depth PCC Patch & Slab Replacement





Keys to Success – Partial and Full Depth Repairs

- Select Appropriate Candidates.
 - Overall Pavement Condition
 - Work Types
- Identify the Correct Repair Area.
- Remove Loose Material.
- Clean the Repair Area.
- Make sure the Repair Area is Dry for a Good Bond.
- Maintain Original Joint Layout and Load Transfer.
- Make Sure Area is Ready Before Opening to Traffic.



Utilizing Results from Louisiana's APMS

- APMS Analysis Process
 - Identify Current and Estimate Future Pavement Condition.
 - Identify Candidates for Maintenance
 - Use PCI Distress Quantities to Estimate Viable
 Maintenance Needs.
- Results Presented in Executive Summary Reports and Web-Based Solution.



Utilizing Results from Louisiana's APMS

Example Output from APMS

Branch	Section	Distress Type	Severity	Work Description	Work Quantity	Work Unit	Unit Cost	PCI Before	PCI After	Work Cost
	10	L&T Cracking	М	Crack Sealing AC	4,512	lf	\$3.48	78	89	\$15,702
		Oil Spillage	N/A	Partial Depth AC Patch	122	sf	\$75.58	78	89	\$9,221
ATERMDA		Joint Seal Damage	М	Joint Sealing	1,327	ft	\$3.64	88	94	\$4,831
	30	Joint Spall	M	Partial-Depth PCC Patch	21	sf	\$165.36	88	94	\$3,415
		LTD Cracking	M	Crack Sealing	22	ft	\$3.64	88	94	\$80
		ASR	M	Partial-Depth PCC Patch	297	sf	\$165.36	84	92	\$49,045
		Corner Spall	M	Partial-Depth PCC Patch	42	sf	\$165.36	84	92	\$6,865
	20C	Corner Spall	Н	Partial-Depth PCC Patch	10	sf	\$165.36	84	92	\$1,716
		Joint Seal Damage	M	Joint Sealing	5,186	ft	\$3.64	84	92	\$18,876
		Joint Seal Damage	Н	Joint Sealing	5,186	ft	\$3.64	84	92	\$18,876
RW1836DA	20E	ASR	M	Partial-Depth PCC Patch	340	sf	\$165.36	87	97	\$56,281
INVIOSODA		Joint Seal Damage	M	Joint Sealing	5,192	ft	\$3.64	87	97	\$18,900
		Joint Spall	M	Partial-Depth PCC Patch	14	sf	\$165.36	87	97	\$2,364
		Joint Spall	Н	Partial-Depth PCC Patch	18	sf	\$165.36	87	97	\$2,954
		ASR	M	Partial-Depth PCC Patch	681	sf	\$165.36	85	96	\$112,562
	20W	Joint Seal Damage	M	Joint Sealing	2,533	ft	\$3.64	85	96	\$9,219
		Joint Spall	M	Partial-Depth PCC Patch	14	sf	\$165.36	85	96	\$2,364
		Corner Spall	М	Partial-Depth PCC Patch	11	sf	\$165.36	86	96	\$1,817
		Corner Spall	Н	Partial-Depth PCC Patch	11	sf	\$165.36	86	96	\$1,817
TWADA	10	Joint Seal Damage	М	Joint Sealing	3,270	ft	\$3.64	86	96	\$11,903
		Joint Seal Damage	Н	Joint Sealing	4,905	ft	\$3.64	86	96	\$17,854
		LTD Cracking	М	Crack Sealing	50	ft	\$3.64	86	96	\$182



Utilizing Results from Louisiana's APMS (cont.)

Evaluating the Benefit Gained.

Branch	Section	Distress Type	Severity	Work Description	Work Quantity	Work Unit	Unit Cost	PCI Before	PCI After	Work Cost
	10	L&T Cracking	M	Crack Sealing AC	4,512	lf	\$3.48	78	89	\$15,702
		Oil Spillage	N/A	Partial Depth AC Patch	122	sf	\$75.58	78	89	\$9,221
ATERMDA		Joint Seal Damage	M	Joint Sealing	1,327	ft	\$3.64	88	94	\$4,831
	30	Joint Spall	M	Partial-Depth PCC Patch	21	sf	\$165.36	88	94	\$3,415
		LTD Cracking	M	Crack Sealing	22	ft	\$3.64	88	94	\$80
		ASR	М	Partial-Depth PCC Patch	297	sf	\$165.36	84	92	\$49,045
		Corner Spall	М	Partial-Depth PCC Patch	42	sf	\$165.36	84	92	\$6,865
	20C	Corner Spall	Н	Partial-Depth PCC Patch	10	sf	\$165.36	84	92	\$1,716
		Joint Seal Damage	М	Joint Sealing	5,186	ft	\$3.64	84	92	\$18,876
		Joint Seal Damage	Н	Joint Sealing	5,186		\$3.64	84	92	\$18,876
RW1836DA	20E	ASR	М	Partial-Depth PCC Patch	340	sf	\$165.36	87	97	\$56,281
IKW1830DA		Joint Seal Damage	М	Joint Sealing	5,192	ft	\$3.64	87	97	\$18,900
		Joint Spall	М	Partial-Depth PCC Patch	14	sf	\$165.36	87	97	\$2,364
		Joint Spall	Н	Partial-Depth PCC Patch	18	sf	\$165.36	87	97	\$2,954
		ASR	М	Partial-Depth PCC Patch	681	sf	\$165.36	85	96	\$112,562
	20W	Joint Seal Damage	М	Joint Sealing	2,533	ft	\$3.64	85	96	\$9,219
		Joint Spall	М	Partial-Depth PCC Patch	14	sf	\$165.36	85	96	\$2,364
		Corner Spall	M	Partial-Depth PCC Patch	11	sf	\$165.36	86	96	\$1,817
		Corner Spall	Н	Partial-Depth PCC Patch	11	sf	\$165.36	86	96	\$1,817
TWADA	10	Joint Seal Damage	M	Joint Sealing	3,270	ft	\$3.64	86	96	\$11,903
		Joint Seal Damage	Н	Joint Sealing	4,905	ft	\$3.64	86	96	\$17,854
		LTD Cracking	M	Crack Sealing	50	ft	\$3.64	86	96	\$182



Utilizing Results from Louisiana's APMS (cont.)

Evaluating the Benefit Gained.

Section	Distress Type	Severity	Work Description	Work Quantity	Work Unit	Unit Cost	PCI Before	PCI After	Work Cost		
10	L&T Cracking	М	Crack Sealing AC	4,512	lf	\$3.48	78	89	\$15,702		
10	Oil Spillage	N/A	Partial Depth AC Patch	122	sf	\$75.58	78	89	\$9,221	\$24,923	\$2,265.68
	Joint Seal Damage	М	Joint Sealing	1,327	ft	\$3.64	88	94	\$4,831		
30	Joint Spall	М	Partial-Depth PCC Patch	21	sf	\$165.36	88	94	\$3,415		
	LTD Cracking	M	Crack Sealing	22	ft	\$3.64	88	94	\$80	\$8,326	\$1,387.67
	ASR	М	Partial-Depth PCC Patch	297	sf	\$165.36	84	92	\$49,045		
	Corner Spall	М	Partial-Depth PCC Patch	42	sf	\$165.36	84	92	\$6,865		
20C	Corner Spall	Н	Partial-Depth PCC Patch	10	sf	\$165.36	84	92	\$1,716		
	Joint Seal Damage	М	Joint Sealing	5,186	ft	\$3.64	84	92	\$18,876		
	Joint Seal Damage	Н	Joint Sealing	5,186	ft	\$3.64	84	92	\$18,876		
	ASR	М	Partial-Depth PCC Patch	340	sf	\$165.36	87	97	\$56,281		
20E	Joint Seal Damage	М	Joint Sealing	5,192	ft	\$3.64	87	97	\$18,900		
20L	Joint Spall	М	Partial-Depth PCC Patch	14	sf	\$165.36	87	97	\$2,364		
	Joint Spall	Н	Partial-Depth PCC Patch	18	sf	\$165.36	87	97	\$2,954		
	ASR	М	Partial-Depth PCC Patch	681	sf	\$165.36	85	96	\$112,562		
20W	Joint Seal Damage	М	Joint Sealing	2,533	ft	\$3.64	85	96	\$9,219		
	Joint Spall	М	Partial-Depth PCC Patch	14	sf	\$165.36	85	96	\$2,364		
	Corner Spall	M	Partial-Depth PCC Patch	11	sf	\$165.36	86	96	\$1,817		
	Corner Spall	Н	Partial-Depth PCC Patch	11	sf	\$165.36	86	96	\$1,817		
10	Joint Seal Damage	M	Joint Sealing	3,270	ft	\$3.64	86	96	\$11,903		
	Joint Seal Damage	Н	Joint Sealing	4,905	ft	\$3.64	86	96	\$17,854		
	LTD Cracking	M	Crack Sealing	50	ft	\$3.64	86	96	\$182	\$33,573	\$3,357.30





Thank you!

Kyle Potvin, P.E. kpotvin@appliedpavement.com www.appliedpavement.com

